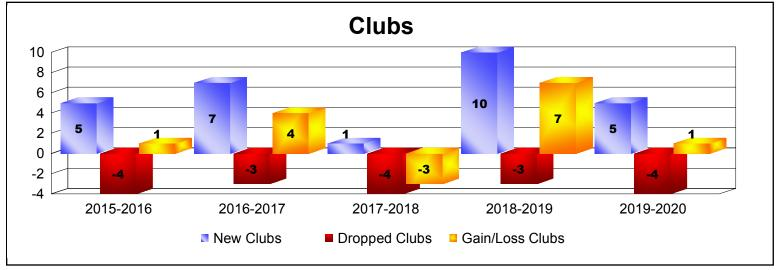
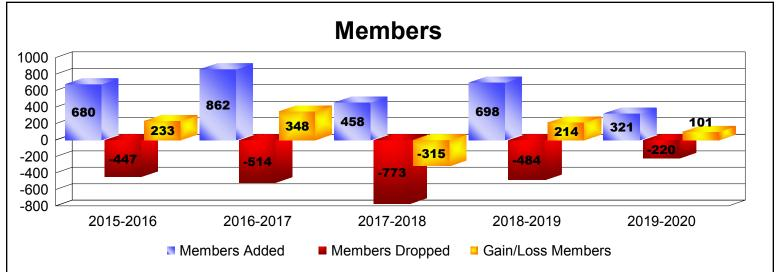
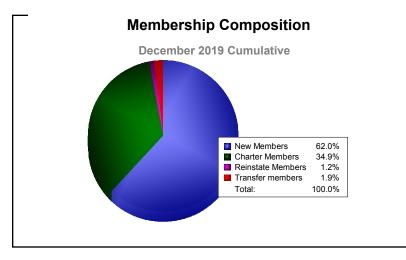
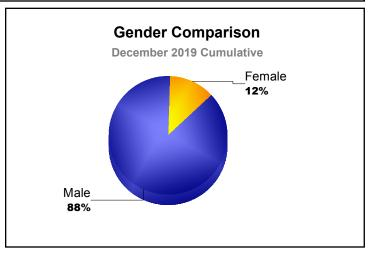
District 324A3 As of December 2019 Cumulative

Year	New Clubs	Dropped Clubs	Gain/ Loss Clubs	New Members	Charter Members	Reinstate Members	Transfer Members	Total Member Added	Total Members Dropped	Gain/ Loss Members
2015-2016	5	-4	1	517	111	42	10	680	-447	233
2016-2017	7	-3	4	647	177	30	8	862	-514	348
2017-2018	1	-4	-3	315	90	51	2	458	-773	-315
2018-2019	10	-3	7	442	220	24	12	698	-484	214
2019-2020	5	-4	1	199	112	4	6	321	-220	101
Average	6	-4	2	424	142	30	8	604	-488	116









MBR0065 Page 1 of 1 1/6/2020 4:33:18AM